## Student Feedback on College TERM1 - 2020-2021

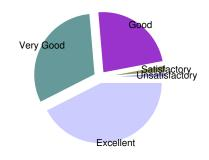
Selected Classes: SYBVoc,SYBCOM-C,FYBA,FYBCOM-A,FYBCOM-C,FYBCOM-B,FYBSC-A,FYBSC-B,SYBA,

SYBCOM-A,SYBCOM-D,SYBSC-A,SYBSC-B,TYBA Eco,TYBA-PSY,TYBSC

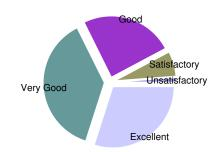
phy,TYBSC-Chem,TYBSC-Micro

Feedback About : KBP-ASC (Aided)

| Campus & Infrastructure |     |                              |
|-------------------------|-----|------------------------------|
| Excellent               | 71  |                              |
| Very Good               | 52  |                              |
| Good                    | 39  | Average Score<br>8 out of 10 |
| Satisfactory            | 3   |                              |
| Unsatisfactory          | 2   | Satisfaction Index 98.8 %    |
| Total Respondants       | 167 |                              |



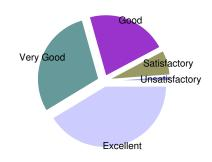
| Learning Environment. (Like Teaching faculty Research culture etc) |     |                    |
|--|-----|--------------------|
| Excellent  | 50  |                    |
| Very Good  | 63  |                    |
| Good   | 41  | Average Score      |
| Satisfactory   | 11  | 8 out of 10        |
| Unsatisfactory   | 2   | Satisfaction Index |
| ·  | -   | 98.8 %             |
| Total Respondants  | 167 |                    |



| Discipline & General Environment in the College. |     |                              |
|--|-----|------------------------------|
| Excellent  | 49  |                              |
| Very Good  | 54  | A O                          |
| Good   | 49  | Average Score<br>8 out of 10 |
| Satisfactory                                     | 13  |                              |
| Unsatisfactory                                   | 2   | Satisfaction Index<br>98.8 % |
| Total Respondants                                | 167 |                              |



| Library Facility  |     |                              |
|-------------------|-----|------------------------------|
| Excellent         | 69  |                              |
| Very Good         | 49  |                              |
| Good              | 36  | Average Score                |
| Satisfactory      | 11  | 8 out of 10                  |
| Unsatisfactory    | 2   | Satisfaction Index<br>98.8 % |
| Total Respondants | 167 |                              |



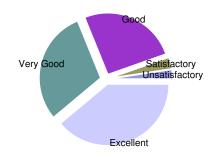
| Other Facilities. (Like Gymnasium | Sports etc.) |                               |
|-----------------------------------|--------------|-------------------------------|
| Excellent                         | 43           |                               |
| Very Good                         | 48           |                               |
| Good                              | 54           | Average Score                 |
| Satisfactory                      | 15           | 7 out of 10                   |
| Unsatisfactory                    | 7            | Satisfaction Index<br>95.81 % |
| Total Respondants                 | 167          |                               |



| Activities in the college. (Like Co curricular Extra curricular Festivals Celebrations Various Competitions etc.) |     |                            |
|---|-----|----------------------------|
| Excellent   | 51  |                            |
| Very Good   | 54  | Averes Coore               |
| Good  | 34  | Average Score 7 out of 10  |
| Satisfactory  | 19  |                            |
| Unsatisfactory  | 9   | Satisfaction Index 94.61 % |
| Total Respondants   | 167 |                            |



| Overall rating    |     |                           |
|-------------------|-----|---------------------------|
| Excellent         | 65  |                           |
| Very Good         | 50  |                           |
| Good              | 43  | Average Score             |
| Satisfactory      | 5   | 8 out of 10               |
| Unsatisfactory    | 4   | Satisfaction Index 97.6 % |
| Total Respondants | 167 |                           |



Note: This is a computer generated document, hence no signature required